GAS AIRLESS CATALOG



VOL. 122







THE BEST AND LONGEST WARRANTY IN THE INDUSTRY

Four-year Manufacturer's Defect

We pledge that our sprayers are free from defects in materials and workmanship. This excludes normal wear items and consumables such as filters, piston, packings, spray tips, spray guns, hoses, etc.

Lifetime DuraLife HE and PMDC Motor Warranty

If the motor fails for any reason (including wear) for as long as you own the sprayer, we will replace the motor at no cost to you.

Limited Lifetime DCX Motor Warranty

If the motor fails from normal usage for as long as you own the sprayer, we will replace the motor at no cost to you.

Gas Engine Warranty

3-year Honda® and 2-years all others.

Two-year Turbine Warranty

Lifetime Drive Train Warranty

If the drive train fails from normal usage for as long as you own

GO TO TITANWEARGUARD.COM FOR MORE INFORMATION






Perfect for the contractor who is looking for a lightweight, portable sprayer for small- to medium-sized jobs.

OUR MISSION

When your business depends on the tools you use, you need to be able to count on the people who make them.

Our relentless commitment to helping every professional painter be their best leads to better work, improved ROI and growing business.

ELITE[®] GAS SERIES





Sealed Hydraulic System

- Has no electronics and no clutch to burn out
- ► Easy priming guaranteed every time through the Sureflo[™] Pusher valve
- Delivers top performance using small or large tip sizes at pressures from 300 to 3300 psi



Hatline Pulsation Dampener™

- Eliminates all pressure fluctuations and deadband in the system
- Provides smooth operation and a consistent finish
- Keep your jobsite clean with Titan's no-spill vertical pump filter that holds coatings in the housing when removed

PermaStroke Technology™

No piston, packings or cylinders to wear out

- One Piece Inlet & Outlet Valves
- 100% Field Serviceable
- Cartridge style valves make repair simple, fast and inexpensive
 - Elite 3500 Valve Kit (537903)
 - Eite 4500 Valve Kit (2419852)







	⊟ite 3500	Elite 4500
SPECIFICATIONS		
Max Delivery	0.75 gpm	1.25 gpm
Max Operating Pressure	3300 psi	3300 psi
Max Tip Size (1-Gun)	0.027"	0.036"
Max Tip Size (2-Guns)		0.023"
Engine	Honda GX120	Honda GX160
CONFIGURATION	PART NO.	PART NO.
High Rider	537012	2407310
Low Rider	537013	2407311



The Elite 3500 & 4500 come complete with RX-Pro Gun, 517 TR' Reversible Tip and $1/4" \times 50'$ Airless Hose.





Convertible Easy, tool-free convertibility for projects where gas engines are not permitted.

2 hp Electric Converto Kit sold separately.



Belt Guard Pivotable housing provides easy access for belt replacement and power source conversion.



Speeflo[®]HydraDrive[™] Smooth, slow-stroking hydraulic drive provides extreme power and reliability.

Severe Service[™] 900 Pump

POWRTWIN 4900/6900 PLUS

1.50 / 2.25 gpm

UD

Features:

Accurate Pressure Control

- Ranges from 400 to 3300 psi
- Spray low viscosity primers to heavy-bodied finish paints

Vented Hydraulic Fill and Dip Stick

Easy access for less mess

Easy-Remove Filter

Only 3 turns to remove

Wrap Around Frame For extra strength and stability

High E ciency Cooling Fan

Keeps the hydraulics cooler for longer life

Heavy-Duty Frame

Durable cart with telescoping handle and convenient lift handles

Honda GX160 Engine

Dependable, gas-powered engine with low-oil alert

Convenient Pail Hook

POWRTWIN 8900/12000 PLUS

2.50 / 3.15 gpm

Recommended for up to 400/500+ gallons per week.

Features:

Accurate Pressure Control

- PowrTwin 8900 Plus: Operating pressure ranges from 400 to 3300 psi
- PowrTwin 12000 Plus: Operating pressure ranges from 400 to 3600 psi
- Both spray low viscosity primers to heavy-bodied finish paints, block filler and elastomerics

Quick Removal Filter Access filter in just 3 turns

Access filter in just 3 turn

Wrap Around Frame For extra strength and stability

High E ciency Cooling Fan Keeps the hydraulics cooler for longer life

Heavy-Duty Frame

PowrTwin 6900 Plus DI

Configured with a submersible foot valve designed for very heavy materials, including drywall mud.

PowrTwin 12000 Plus DI

The flagship of the line and is recommended for very large scale projects where up to 6 guns may be needed, or application of very heavy coatings. The most portable roofing sprayer ever.

	PowrTwin 6900 Plus DI (⊟ectric)	PowrTwin 6900 Plus Dl (Gas)	PowrTwin 12000 Plus Dl
SPECIFICATIONS			
Max Delivery	1.25 gpm		





Severe Service[™] Huid Section

- Long and slow stroking piston maximizes power and durability
- Proven Titan technology with 35 years in the field
- Field serviceable with easy to remove/replace fluid section



Smart Design

- Extremely e cient cooling system
- Move your sprayer wherever its needed with large 12" pneumatic tires for increased portability and travel over rough surfaces
- Simplified pump assembly for easier service

HydraStroke[®]Technology

- Unmatched durability and performance powered by electronically-controlled hydraulics
- Unlike clutch units that small tips can damage, PowrBeast units have the versatility to spray heavy and light bodied coatings with ease
- Hydraulic motor is optimized with one moving part, reducing heat and

10



	PowrBeast 7700	PowrBeast 9700
SPECIFICATIONS		
Max Delivery	2.00 gpm	3.00 gpm
Max Operating Pressure	3300 psi	3300 psi
Max Tip Size (1-Gun)	0.047"	0.055"
Max Tip Size (2-Guns)	0.033"	0.039"
Max Tip Size (3-Guns)	0.027"	0.031"
Max Tip Size (4-Guns)	0.023"	0.027"
Max Tip Size (5-Guns)		0.023"
Engine	Honda GX200	Honda GX270
Part Number	537005	537007



The PowrBeast 7700 and 9700 sprayers come complete with RX-Pro Gun, 517 TR' Reversible Tip and 1/4" x 50' Airless Hose.



Hydra Pro IV

High-production unit for all architectural coatings, dry wall mud, epoxies, most mastics and elastomeric roof coatings.

Hydra M 4000

Delivers the added pressure needed for hard-to-atomize coatings or long hose runs.

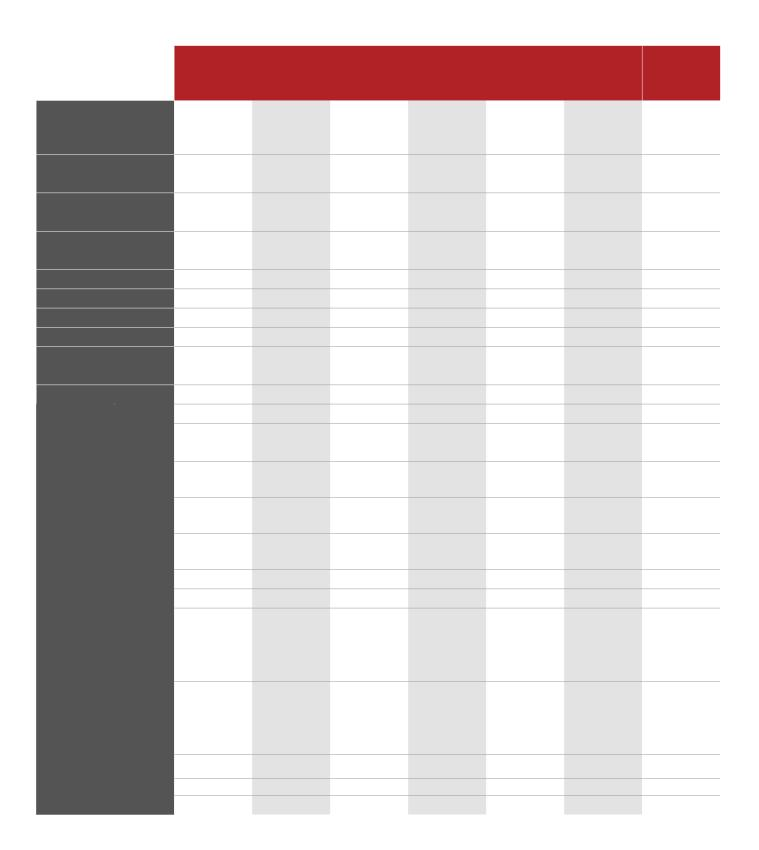
	Pro IV	M 4000
SPECIFICATIONS		
Max Delivery	2.50 gpm	3.30 gpm
Max Tip Size	0.050"	0.060"
Max Operating Pressure	3300 psi	4000 psi
Cycles Per Gallon	24	13
Engine	Honda GX270	Honda GX390
CONFIGURATIONS	PART NO.	PART NO.
Filter Model	433-820	433-801
3/4" Outlet Model		433-800


HYDRA X SERIES

Hydra X 4540

Hydra X 4540	Hydra X 7230
4.0 gpm (15.1 lpm)	3.0 gpm (11.4 lpm)
0.067"	0.057"
0.043"	0.035"
0.035"	0.031"
0.031"	0.027"
0.025"	0.021"
0.021"	
4500 psi	7250 psi
15	23
247 сс	162 cc
2412275	2412277
	4.0 gpm (15.1 lpm) 0.067" 0.043" 0.035" 0.031" 0.025" 0.021" 4500 psi 15 247 cc

13





WEARGUARD CONVENIENCE PROGRAM KEEPS YOU UP AND RUNNING

KEEP TITAN WITH YOU WHEREVER YOU GO

When you purchase a new Titan sprayer, you're able to take advantage of our exclusive WearGuard Convenience Program. Protect your investment by purchasing a spare fluid section or PermaStroke kit at a discounted rate. Save yourself the time and frustration of an extra trip or waiting for parts to arrive in the event that your sprayer goes down. When you have a backup fluid

All information contained in this brochure is based on the latest information available at the time of printing. Titan reserves the right to make changes at any time, without notice. Due to continuous innovation, specifications may progressively change. Contact one of our dependable sales reps or call our dedicated customer service team for more information.